NORTH BOONE UPPER ELEM SCH

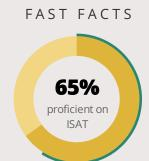
Q 6200 N BOONE SCHOOL RD POPLAR GROVE, IL 61065 8548 **(**815) 765-9006

Grades: 5-6

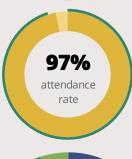
District: NORTH BOONE CUSD 200

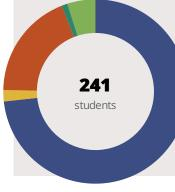
Principal: Mrs.Lindsay Abbeduto

Superintendent: Dr.Steven Baule



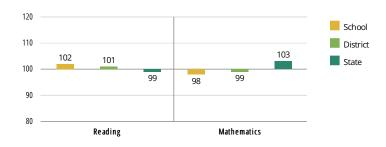






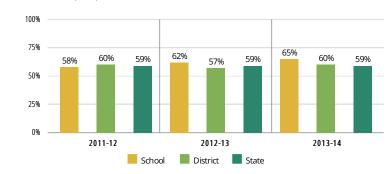
Academic Growth

To measure the amount of academic growth a school's students demonstrate, Illinois compares students' performance on the ISAT from one year to the next. Scores over 100 indicate that students are improving relative to their grade level, for example by moving from Below Standards to Meets Standards.



Academic Success

The percentage of students who meet or exceed standards on the Illinois Standards Achievement Test (ISAT).



Student Characteristics

White	74%
Black	2%
Hispanic	19%
Asian	1%
American Indian	0%
Multiracial	5%
Pacific Islander	0%

Low Income	46%
English Learners	2%
With Disabilities	13%
Homeless	1%

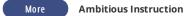
School Environment



Do principals and teachers implement a shared vision for success?

Most Collaborative Teachers

Do teachers collaborate to promote professional growth?



Are the classes challenging and engaging?

Least Supportive Environment

Is the school safe, demanding, and supportive?

Average Involved Families

Does the entire staff build strong external relationships?

Student Attendance and Mobility

Attendance Rate

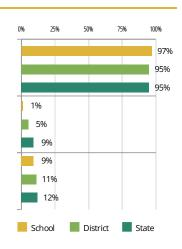
Rate at which students are present at the school, not including excused or unexcused absences

Chronic Truancy Rate

Percentage of students who have been absent without valid reasons for 5% or more of regular school days

Student Mobility

Percentage of students who transfer in or out of the school during the school year, not including graduates



NORTH BOONE UPPER ELEM SCH

School Highlights

Academic Courses

Art, Band, Bilingual Programs/Courses, Bilingual Support, Character Counts, Computers, Summer School, Title 1 Programs

Career Development Courses and Programs

Career cruisin program, Career Day

Physical Education, Heath and Wellness Ath

General PE, Health Education Courses

Athletics

Other Programs and Activities

Career Education Events, Conflict Resolution, Family Nights, Homework Club, Mentoring Program, Parent Associations

School Personnel Resources

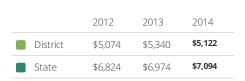
Librarian/Media Specialist, Paraprofessional, Speech/Language Paraprofessional

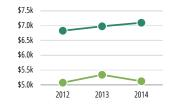
School Awards

Facilities

District Finance

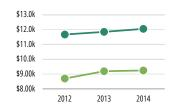
Instructional Spending per Pupil includes only the activities directly dealing with the teaching of students or the interaction between teachers and students





Operational Spending per Pupil includes only the activities directly dealing with the teaching of students or the interaction between teachers and students

	2012	2013	2014
District	\$8,696	\$9,189	\$9,240
State	\$11,664	\$11,842	\$12,045



Educator Measures

In the last six years, 1 principal have led this school. In the last three years, an average of 79% of teachers return to this school from one year to the next.

Measures of teacher attendance, and proficiency will be added to this report in 2015.

FOR MORE INFORMATION

Visit <u>IllinoisReportCard.com</u> to see additional details about each item of information for this school. There you will find charts spanning multiple years, detailed explanations, resources, more of the school's programs and activities, and powerful tools that let you dig deeper into data.

Most of this data has been collected by ISBE from school districts through data systems. Some information, such as the School Highlights, is entered directly by principals and can be updated throughout the year.